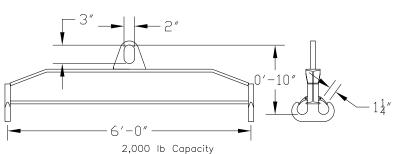
Downs Crane & Hoist Company

96 Series Spreader Beam

ITEM #96-20-6





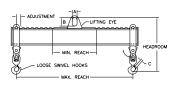
2,000 lb Capacity
All dimensions are for reference only
WEIGHT APPROX. 60 lbs

Key Features

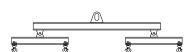
- Lifting eye made of Mild Steel to protect Crane Hook
- Inner upper edges of lifting eye chamfered and ground to help protect crane hook
- Ends of Spreader Beam are beveled to reduce sharp edges to help protect operators and to reduce weight
- Oversized Twin Hooks are chamfered and ground for use with nylon slings
- Latches on hooks are included as standard equipment
- Designed to meet or exceed our interpretation of applicable OSHA and ANSI/ASME B30-20 Standards
- See Series 97 Sheets for alternate end fittings



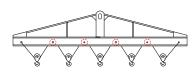
Sample Spreaders



Series 100 Spreader Beam

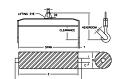


Series 103 Spreader Beam



Series 106 Spreader Beam

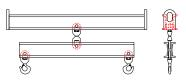
Phone: (323)589-6061



Series 101 Spreader Beam



Series 104 Spreader Beam

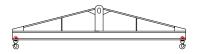


Series 109 Spreader Beam

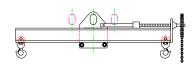
Toll Free: (800)748-5994 www.downscrane.com



Series 102 Spreader Beam



Series 105 Spreader Beam



Series 110 Spreader Beam

FAX: (323)589-6066